

# **Project Research Quality Self-Assessment**

# What is it?

The following assessment is a reporting tool intended to provoke open and honest reflection from research projects that are financially supported by The McKnight Foundation's Collaborative Crop Research Program (CCRP).<sup>1</sup>

#### When is it completed?

The assessment is completed annually by each CCRP research project as part of your annual report to the Foundation.

The assessment can also be used during the project team's mid-year review meeting. The tool can be used to help identify and discuss areas within the project that could be strengthened.

# Why?

The assessment is envisioned to help project teams (as well as the CCRP as a program) engage in critical thinking and reflection in order to continuously improve the research process, outputs, and outcomes. The tool is also used to highlight the various aspects of research quality that the CCRP believes are important. \*Note: The CCRP does not expect projects to be perfect. This tool is intended to help both project teams and the CCRP identify both weaknesses to address and successes to share. Neither low nor high ratings will affect current funding; rather, effort and prioritization of improving research quality are the expectations.

# Who should complete it?

Ideally, two or more members of the project team should complete the assessment together. The goal for this exercise is to surface multiple perspectives from within the project, so try to identify at least two people who would offer diverse views of the research project from their standpoint and involvement in the work.

# How do I fill it out?

- 1. Imagine you are an external evaluator looking in on the project.
- 2. Review each question.
- 3. Reflect on the Rating Categories and Guiding Criteria.
- 4. Select the appropriate rating for each question based on the *Guiding Criteria* and your own criteria, if applicable.
- 5. Please explain each rating in the *Comment Box* by providing the evidence that supports your rating. If your own criteria for your selection differ from the guiding criteria please explain it in the comment box.
- 6. If a question is not relevant or you don't have adequate information, please select "Not Applicable". Be sure to explain your selection in the **Comment Box**, including how you plan on getting relevant information if you do not have it yet.


# What if the guiding criteria don't reflect the current stage of my project?

Do your best to consider the stage of your project and the question at hand. If the guiding criteria aren't appropriate, please include your own criteria in the **Comment Box.** 


<sup>&</sup>lt;sup>1</sup> We would like to acknowledge the contributions to and inspirations for this tool from CCRP staff and consultants, the former Statistical Services Centre of the University of Reading (now independent organization Statistics for Sustainable Development), and the Policy, Strategy and Evaluation Division of the International Development Research Centre (IDRC).




| Question  | Rating<br>Category                      | Guiding Criteria  | Rating<br>(Mark<br>with "X") | Comments |
|---|---|---|------------------------------|----------|
| A. Overall Project De                                   | esign                                   |   |                              |          |
| A.1 How useful are                                      | Not Applicable                          | Not applicable to the research project or phase. <i>OR</i> No information available. Please explain in the comment box.   |                              |          |
| the research questions or                               | Weak                                    | The project does not clearly show how the project's outputs or outcomes will be useful OR that they are indeed research objectives versus extension.  |                              |          |
| objectives? How will this project fill an important gap | Validation of findings already known    | The project is articulating and validating principles based on previous findings in multiple contexts.  |                              |          |
| in knowledge?<br>(Note: More than<br>one rating is      | Pushing the boundaries of what is known | There is strong evidence that the research is important in terms of building on existing knowledge, making improvements in existing technologies and/or methods, or validating principles.  |                              |          |
| allowed for this question)                              | Innovative and cutting edge             | There is substantial evidence that the research is important in terms of extending existing knowledge, breaking new ground, or developing principles.   |                              |          |
| A.2 How well has  | Not Applicable                          | Not applicable to the research project or phase. <i>OR</i> No information available. Please explain in the comment box.   |                              |          |
| the project articulated where                           | Weak                                    | It is not clear where the project will be working and why OR areas are loosely designated but it is not clear why or with whom.   |                              |          |
| it will work, with<br>whom, and why?                    | Under-<br>developed                     | The project is working in clearly designated areas but there is little justification about what those areas will contribute to the research. Similarly the project has identified whom the project will be working with but there is little justification about how those partners will contribute to the research.   |                              |          |
|   | Good                                    | The project has identified where it will work and with whom. Geographical, socio-<br>economic, institutional and biophysical contexts have been considered.   |                              |          |
|   | Excellent                               | The project has identified where it will work and with whom. There has been a diagnostic process (formal and informal) to understand the inter-relationships between the geographical, socio-economic, institutional and biophysical contexts and local needs of different types of stakeholders with a sound justification for how the various forms of heterogeneity will contribute to the research. |                              |          |




|                        | Not Applicable | Not applicable to the research project or phase. OR No information available. Please   |  |  |
|------------------------|----------------|--|--|--|
| A.3 How well does      |                | explain in the comment box.  |  |  |
| the project            | Weak           | The project strategy is entirely disconnected from using agroecological knowledge,     |  |  |
| integrate the          |                | principles, and systems thinking.  |  |  |
| principles of          | Under-         | In practice the research products are not well integrated within a grounded            |  |  |
| Agroecological         | developed      | understanding of ecological knowledge and principles. The research products are        |  |  |
| Intensification        |                | focused on one problem and do not seriously consider multi-functionality in farm       |  |  |
| (AEI) and a systems    |                | systems.   |  |  |
| perspectives?          | Good           | Research is grounded in and leverages agroecological principles and knowledge for      |  |  |
|                        |                | improved productivity. The project considers the multi-functionality and tradeoffs of  |  |  |
|                        |                | the research outputs in farm systems.  |  |  |
|                        | Excellent      | Research is grounded in and leverages ecological principles and knowledge for          |  |  |
|                        |                | improved productivity. Includes deep analysis of the multi-functionality and tradeoffs |  |  |
|                        |                | of the research product and the adaptive potential of the proposed research products   |  |  |
|                        |                | in potential farming and market systems.   |  |  |
|                        | Not Applicable | Not applicable to the research project or phase. OR No information available. Please   |  |  |
| <u><b>A.4</b></u> Team |                | explain in the comment box.  |  |  |
| functioning: to        | Weak           | Lack of collaboration among project members. Lack of functional leadership.            |  |  |
| what extent are        | Under-         | Some collaboration is taking place among team members but increased collaboration      |  |  |
| the right people       | developed      | would benefit the project. Some of the project work is beyond the expertise of the     |  |  |
| actively involved in   |                | implementing team. Minimal internal peer review. Weak or inconsistent leadership.      |  |  |
| the project at this    | Good           | The project seems to have the right people, but they might not be working as well      |  |  |
| stage, and how         |                | together as they could be. OR They are not quite the right people but they are         |  |  |
| well are they          |                | working really well together and are open to outside help. The project might be        |  |  |
| working together?      |                | missing a key institutional partner, skill set, or strong leadership.                  |  |  |
|                        | Excellent      | Strong mentoring and training, diverse project team that works well together. The      |  |  |
|                        |                | project team members undertake participatory planning and reviews, and strong          |  |  |
|                        |                | leadership collects and considers the views and knowledge of the research team.        |  |  |
|                        |                | Early engagement of partners who are not immediately involved but who will be          |  |  |
|                        |                | involved later to move the project forward.  |  |  |




|                      | Not Applicable | Not applicable to the research project or phase. OR No information available. Please    |  |
|----------------------|----------------|---|--|
| A.5 How feasible     |                | explain in the comment box.   |  |
| are the project      | Weak           | The project has vague goals. The workplan and/or budget are/is vague. The project is    |  |
| objectives in the    |                | promising more than it can deliver; it is hard to imagine how the project will          |  |
| timeframe and        |                | implement the plan or what success with look like.                                      |  |
| with the resources   | Under-         | The project is somewhat over-extended. Certain areas, like training or M&E for          |  |
| available? Is there  | developed      | example, seem to be underfunded and/or the project has a certain lack of focus.         |  |
| sufficient focus     |                | Some of the necessary resources such as seed and other inputs aren't planned for.       |  |
| and are the goals    | Good           | The project has reasonable expectations. Some small adjustments might have to be        |  |
| easily quantifiable? |                | made. There is clear focus and well developed plan. Most of the resources are           |  |
|                      |                | budgeted and planned for. The project may not be prepared for emergent issues.          |  |
|                      | Excellent      | Steady progress to clear goals. Budget reflects both known costs and general planning   |  |
|                      |                | categories to cover emerging needs. Project is well prepared for unanticipated          |  |
|                      |                | challenges or issues.   |  |
|                      | Not Applicable | Not applicable to the research project or phase. OR No information available. Please    |  |
| A.6 How well are     |                | provide comments in box.  |  |
| the project's        | Weak           | The theory of change does not align with the project's research questions or            |  |
| strategies aligned   |                | objectives. OR Research questions or objectives do not exist.                           |  |
| with its research    | Under-         | The theory of change is somewhat aligned with the research questions or objectives;     |  |
| questions/objectiv   | developed      | the key concepts in the theory of change are articulated, but not especially clear. The |  |
| es and other         |                | connections between the theory of change and the project workplan are reasonable        |  |
| important            |                | but vague. Research questions exist but do not cover all of the activities and/or are   |  |
| documents?           |                | not well connected to the project objectives.   |  |
|                      | Good           | The theory of change is aligned with the research questions or objectives. The key      |  |
|                      |                | concepts in the theory of change are fairly clear and convincing. The theory of change  |  |
|                      |                | is connected to the planning documents. The research questions are good and             |  |
|                      |                | capture most of the activities and show an obvious connection to the project            |  |
|                      |                | objectives.   |  |
|                      | Excellent      | The theory of change is well aligned with the research questions or objectives. The     |  |
|                      |                | key concepts in the theory of change are well articulated and are very clear and        |  |
|                      |                | convincing. The theory of change is connected to the planning documents. Research       |  |
|                      |                | questions are broken down into components that can be addressed with individual         |  |
|                      |                | (but linked) studies. As a group the research questions demonstrate how they            |  |
|                      |                | address the project objectives.   |  |



|                    | Not Applicable | No information available. Please provide comments in box.                                 |  |  |
|--------------------|----------------|---|--|--|
| A.7 How well is    | Weak           | There is no indication that gender is a consideration in the project. There is            |  |  |
| gender considered  |                | insufficient attention to gender in the research design, data collection, analysis and    |  |  |
| and incorporated   |                | interpretation of findings. The research might therefore reinforce previous or existing   |  |  |
| in to the project  |                | gender based discriminations, without any new insights into the gender aspects of         |  |  |
| design?            |                | social or technological change.   |  |  |
|                    | Under-         | Gender is a consideration in the research design, data collection, analysis and           |  |  |
|                    | developed      | interpretation of findings. However, more could be done to understand the gender          |  |  |
|                    |                | aspects of social or technological change.  |  |  |
|                    | Good           | Gender is considered across all aspects of the research design, data collection,          |  |  |
|                    |                | analysis and interpretation of findings. Some issues related to the gender aspects of     |  |  |
|                    |                | social or technological change might, however, need further examination.                  |  |  |
|                    | Excellent      | Gender is considered with great sensitivity across all aspects of the research design,    |  |  |
|                    |                | data collection, analysis and interpretation of findings. It has brought or has potential |  |  |
|                    |                | to bring significant new, highly credible insights that can be used to address gender     |  |  |
|                    |                | discrimination, and/or facilitate social or technological change.                         |  |  |
|                    | Not Applicable | Not applicable to the research project or phase. OR No information available.             |  |  |
| A.8 How well does  | Weak           | Top-down technology transfer relationship with farmers.                                   |  |  |
| the project work   | Under-         | The project talks about collaboration and participatory methods, but the practice         |  |  |
| with farmers or    | developed      | needs to be improved.   |  |  |
| organization(s)    | Good           | Using participatory processes with partner organizations and/or farmers. Diversity of     |  |  |
| that work directly |                | farmers (gender, farm size, wealth, etc.) is attended to fairly well.                     |  |  |
| with farmers?      | Excellent      | Diverse farmers are well represented. The project uses participatory processes to         |  |  |
|                    |                | design, implement, and analyze research. Participants' opinions and perceptions are       |  |  |
|                    |                | sought, documented, and considered. The project, or some aspects of the project, are      |  |  |
|                    |                | co-created with farmers.  |  |  |



| B. Research Design    |            |  |  |
|-----------------------|------------|--|--|
|                       | Not        | Not applicable to the research project or phase. OR No information available. Please provide     |  |
|                       | Applicable | information in box.  |  |
| <b>B.1</b> How        | Weak       | The research design does not match the nature of the research question or the                    |  |
| appropriate is the    |            | understanding of the problem(s). There is little or no justification in regards to the research  |  |
| overall research      |            | design. Trade-offs are not considered. The credibility of evidence is not seriously considered.  |  |
| design?               |            | Stakeholder participation is not addressed.  |  |
|                       | Under-     | The primary components of the research are designed with reasonable justification;               |  |
|                       | developed  | however, the justification is not well articulated or completely understood by the research      |  |
|                       |            | team. Trade-offs are not seriously considered. The evidence is likely to be credible, but        |  |
|                       |            | there are some problematic areas in the design. Stakeholder participation is not well described. |  |
|                       | Good       | Most components offer a sound justification. Obvious trade-offs are considered. The              |  |
|                       |            | credibility of evidence is likely to be moderate to high. Stakeholder participation is           |  |
|                       |            | described.   |  |
|                       | Excellent  | For all research components (social and biophysical): Decisions on the choice of study           |  |
|                       |            | methods (e.g. experimental vs. observational studies) are justified. All data to be collected    |  |
|                       |            | (qualitative and quantitative) is linked to research questions and/or evaluation questions.      |  |
|                       |            | Trade-offs on design decisions are clearly articulated. The project explains the nature and      |  |
|                       |            | extent of stakeholder participation and makes sure it is appropriate for producing relevant      |  |
|                       |            | and credible results.  |  |
|                       | Not        | Not applicable to the research project or phase. OR No information available. Please explain     |  |
|                       | Applicable | in comment box.  |  |
| <u><b>B.2</b></u> How | Weak       | No description of the sample of the population under study. OR No rationale for the sample.      |  |
| appropriate is the    | Under-     | Some description of how the sample is chosen, but only limited information on total              |  |
| sampling design?      | developed  | population and how the sub sample fits into the larger population. The 'domains of               |  |
|                       |            | inference' are vague.  |  |
|                       | Good       | For most components of the research the 'domains of inference' are clearly identified. The       |  |
|                       |            | sampling strategies are clear but the justification is not always well understood.               |  |
|                       | Excellent  | For all components of research (social and biophysical) clear 'domains of inference' have        |  |
|                       |            | been defined and addressed. Sampling strategies – whether a census, purposeful, stratified,      |  |
|                       |            | or random sample – have been justified.  |  |
|                       |            |  |  |



|                            | Not        | Not applicable to the research project or phase. OR No information available. Please           |  |  |
|----------------------------|------------|--|--|--|
| B.3 To what                | Applicable | describe in comment box.   |  |  |
| extent are                 | Weak       | No protocols exist or they have not been shared with all of the relevant project partners. OR  |  |  |
| protocols for all          |            | protocols exist but don't have enough detail and do not align with the plans for analysis.     |  |  |
| research activities        | Under-     | Protocols exist for primary research activities and have been shared with some key             |  |  |
| developed and              | developed  | individuals. Protocols may need some work.   |  |  |
| shared with the            | Good       | Protocols exist for almost all research activities. They connect to the analysis plan. They    |  |  |
| project team for           |            | have been circulated among all partners.   |  |  |
| input/feedback             | Excellent  | Robust protocols for all research and evaluation questions/ objectives are in place before     |  |  |
| before activity            |            | research starts and are the product of collaborative design. They contain pertinent literature |  |  |
| starts?                    |            | reviews, justifications of methodological choices, and describe how data will be gathered,     |  |  |
|                            |            | stored, analyzed, interpreted and disseminated. Protocols and indicators are shared with       |  |  |
|                            |            | other groups.  |  |  |
|                            | Not        | Not applicable to the research project or phase. OR No information available. Please explain   |  |  |
| <b>B.4</b> How well is     | Applicable | in comment box.  |  |  |
| data managed?              | Weak       | Data is not secure in a centralized location and is hard for project partners to access it.    |  |  |
|                            | Under-     | Data is available but not well organized or there is not a specific data management plan.      |  |  |
|                            | developed  |  |  |  |
|                            | Good       | Data is available and secure but not centralized.  |  |  |
|                            | Excellent  | An explicit plan for storing data and documents from the project is in place. The data is      |  |  |
|                            |            | secure and centralized. Explicit quality management procedures are designed for all stages     |  |  |
|                            |            | of data collection, analysis and reporting. Data is made publically available where            |  |  |
|                            |            | appropriate.   |  |  |
|                            | Not        | Not applicable to the research project or phase. OR No information available. Please explain   |  |  |
| <u><b>B.5</b></u> How well | Applicable | in comment box.  |  |  |
| have the ethical           | Weak       | No prior informed consent. The relevant authorities have not approved the research.            |  |  |
| issues of research         |            | Research results have not been shared with stakeholders. Local priorities have not been        |  |  |
| been handled               |            | considered.  |  |  |
| according to               | Under-     | Prior informed consent is obtained for only main research components. The relevant             |  |  |
| national and               | developed  | authorities sometimes formally approve the research. Research results are shared with very     |  |  |
| international              |            | limited group of stakeholders. Local priorities are partially considered. Confidentiality of   |  |  |
| norms and laws?            |            | personal data assured.   |  |  |
|                            | Good       | Prior informed consent is obtained. The project mostly seeks buy-in from relevant              |  |  |
|                            |            | authorities. Research results and information are mostly returned to relevant stakeholders.    |  |  |





| Excellent | Prior informed consent is obtained. Relevant authorities approve all research. The cost and |  |
|-----------|---|--|
|           | benefit to the study participants has been considered. Research results have been returned  |  |
|           | to stakeholders in a timely and accessible manner.  |  |



| C. Implementation     |            |   |  |
|-----------------------|------------|---|--|
|                       | Not        | Not applicable to the research project or phase. OR No information available. Please                          |  |
| C.1 How well has the  | Applicable | explain in comment box.   |  |
| research been         | Weak       | Plans (workplans, protocols etc.) are not followed and adaptations have not been                              |  |
| implemented as        |            | made as needed, or have not been documented.  |  |
| planned, and/or       | Under-     | The plans have been loosely followed. Modifications have been made where                                      |  |
| adapted as indicated? | developed  | obviously needed, but there has not been an iterative review of data and results to                           |  |
|                       |            | inform ongoing planning.  |  |
|                       | Good       | Plans are followed and modifications occur; modifications don't always occur at all                           |  |
|                       |            | of the necessary levels or activities of the project.   |  |
|                       | Excellent  | Plans are followed and modified based on iterative analysis of data and input from                            |  |
|                       |            | project team and stakeholders. Plans are always reflected at the necessary levels or                          |  |
|                       |            | activities of the project. For example, protocols are adapted when necessary. Data                            |  |
|                       |            | management plans are modified as necessary. Barriers to protocol implementation                               |  |
|                       |            | are well documented and discussed. Project adaptations are documented and                                     |  |
|                       | <u> </u>   | include clear reasons for adaptations.  |  |
| 0011                  | Not        | Not applicable to the research project or phase. OR No information available. Please                          |  |
| C.2 How well is data  | Applicable | explain in comment box.   |  |
| analyzed?             | Weak       | The project has not even looked at the data. OR the project's data is messy and the                           |  |
|                       |            | results do not seem to make sense. OR the data analyses completed were  |  |
|                       |            | inappropriate to the research and evaluation questions. OR statistical analyses were implemented incorrectly. |  |
|                       | Under-     | Data analysis strategies are semi-appropriate. However, analysis is limited and                               |  |
|                       | developed  | incomplete. Data analysis does not occur as regularly or frequently as would be                               |  |
|                       | developed  | ideal. Research and evaluation questions have been addressed superficially. The                               |  |
|                       |            | inferences made by the project are incomplete.  |  |
|                       | Good       | Data analysis strategies are statistically appropriate and are relevant to the research                       |  |
|                       |            | and evaluation questions. The data is mostly analyzed. The analysis of data happens                           |  |
|                       |            | in a timely and regular fashion. The project is able to make reasoned inferences. The                         |  |
|                       |            | project has a reasonable grasp on its assumptions or holes in the interpretation of                           |  |
|                       |            | the analysis.   |  |
|                       | Excellent  | Data is analyzed regularly/frequently throughout the project. The analysis methods                            |  |
|                       |            | are robust and complete. Tradeoffs with analysis techniques are fully considered.                             |  |
|                       |            | The project's inferences are reasoned. Any jumps in logic, assumptions, or holes in                           |  |
|                       |            | the interpretation are clearly articulated.   |  |



| D. Interpretation                      | -          |  |  |
|--|------------|--|--|
|  | Not        | Not applicable to the research project or phase. OR No information available. Please |  |
| <u><b>D.1</b></u> How do projects      | Applicable | explain in comment box.  |  |
| use data results                       | Weak       | The data does not support the conclusions. No connection of results to a broader     |  |
| (including                             |            | research base. Data is not used to inform project implementation or design           |  |
| unanticipated results)                 |            | adaptations.   |  |
| to understand the                      | Under-     | The conclusions are somewhat supported by the data analysis. Limited connection      |  |
| research questions                     | developed  | to a broader research base. Broad implications of the data are recognized, but       |  |
| and to build new                       |            | nuances not well understood or explored.   |  |
| knowledge?                             | Good       | The conclusions are mostly supported by the data and makes reasonable                |  |
|  |            | connections to a broader research base. Some nuances in interpretation are           |  |
|  |            | explored.  |  |
|  | Excellent  | The conclusions are justified by the data. Data analysis is complete and             |  |
|  |            | comprehensive and connected to a broader research or evidence base. Nuances in       |  |
|  |            | the interpretation are used to develop the next research steps.                      |  |
|  | Not        | Not applicable to the research project or phase. OR No information available. Please |  |
| <u><b>D.2</b></u> How well are         | Applicable | explain in comment box.  |  |
| project findings<br>documented through | Weak       | No external documentation of work. There has been no peer review from qualified      |  |
|  |            | experts  |  |
| reports or                             | Under-     | Manuscripts and reports are developed but of low quality and not sufficiently shared |  |
| publications?                          | developed  | with target audiences. There has been minimal peer review.                           |  |
|  | Good       | Coherent and strong manuscripts and reports have been published as grey literature   |  |
|  |            | OR peer reviewed journal articles OR presented at important conferences.             |  |
|  |            | Important aspects or synthesis of the project have not been communicated to target   |  |
|  |            | audiences. Sufficient peer review.   |  |
|  | Excellent  | Manuscripts, reports, or journal articles have been published. Significant research  |  |
|  |            | findings are communicated to strategic and relevant stakeholders in accessible       |  |
|  |            | formats.   |  |





| E. Institutional Strength    | ening      |  |  |
|------------------------------|------------|--|--|
|                              | Not        | Not applicable to the research project or phase. OR No information available. Please   |  |
| <b>E.1</b> How well does the | Applicable | explain in comment box.  |  |
| project contribute to        | Weak       | Partner institutions seem oblivious to project activities, ideas, and objectives.      |  |
| strengthening and            |            | Institutional practices and/or policies undermine the project. There is no interest in |  |
| influencing respective       |            | learning from the project.   |  |
| partner institutions, or     | Under-     | There is some awareness of the project's activities, ideas and objectives by           |  |
| other relevant               | developed  | organizational leadership, which might affect the organization over time. Most of      |  |
| institutions/organizati      |            | the training benefits from CCRP stay with their field staff who will probably move     |  |
| ons in a way that is         |            | onto new organizations at some point.  |  |
| likely to continue after     | Good       | Partner institutions are open to the learning and adapting of successful and useful    |  |
| the project ends?            |            | activities, ideas, and objectives that are used by the project. The training benefits  |  |
|                              |            | from the CCRP reach beyond the project's immediate staff. There is mutual respect      |  |
|                              |            | and support between the project and the institution.                                   |  |
|                              | Excellent  | Partner institutions view the project as a vital source of learning of successful and  |  |
|                              |            | innovative ideas. Partner institutions have changed their policies and practices due   |  |
|                              |            | to influence and interventions of the project. The training benefits from the CCRP     |  |
|                              |            | have a wide impact with other staff from partner institutions.                         |  |



| F. Research Utilizatio                     | n          |   |  |
|--|------------|---|--|
|  | Not        | Not applicable to the research project or phase. OR No information available. (Please explain in comment    |  |
| F.1 How well are                           | Applicable | box.)   |  |
| research results                           | Weak       | Research results are not shared with development and policy related stakeholders within the project or      |  |
| informing                                  |            | outside the project. OR the project results that are shared with stakeholders are questionable and may      |  |
| development and                            |            | lead to negative outcomes.  |  |
| policy interventions?                      | Under-     | A few attempts have been made to share research results with development and policy related                 |  |
|  | developed  | stakeholders. There is minimal follow-through or effort placed on this activity. OR Minimal efforts are     |  |
| OR   |            | made to use research results to improve development and policy interventions within the project.            |  |
|  | Good       | Most research results are being shared with development and policy stakeholders. There has been some        |  |
| To what extent is the                      |            | use of project research results from development and policy stakeholders. OR The team uses some of its      |  |
| evidence or research                       |            | results to improve its development policy interventions in the project.                                     |  |
| products produced                          | Excellent  | The research results are being shared with development and policy stakeholders. The project is using        |  |
| by the project used                        |            | creative and successful strategies for sharing their results. Development and/or policy actors are inspired |  |
| in development                             |            | to change practice or policies based on research results. OR the project uses its research results to       |  |
| interventions?                             |            | improve its development or policy interventions within the project.   |  |
|  | Not        | Not applicable to the research project or phase. OR No information available. (Please explain in comment    |  |
| <u>F.2</u> How well does                   | Applicable | box.)   |  |
| the project measure                        | Weak       | The project does not measure any type of impact in any way. There might be evaluation questions that        |  |
| the impacts of its                         |            | are not being addressed OR there might be some ad hoc measurement that is not grounded in a                 |  |
| intervention in terms of livelihood and/or |            | systematic evaluation plan.   |  |
| nutrition of the                           | Under-     | The project has evaluation questions and an evaluation plan, but measurement is not rigorous and            |  |
| target population?                         | developed  | systematic. The project M&E touches on development outcomes, but focuses primarily on research              |  |
| target population:                         | Cood       | outputs. Little examination of outputs in relationship to impact.   |  |
|  | Good       | The project is examining indicators of impact appropriately given the lifecycle of the project.             |  |
|  | Excellent  | Plan in place to assess use and impact among farmers. Have shown credible evidence related to impact.       |  |
| <b>50</b> 11                               | Not        | Not applicable to the research project or phase. OR No information available. Please explain in comment     |  |
| F.3 How well is                            | Applicable | box.  |  |
| farmer and                                 | Weak       | The project makes recommendations to fit all farmers and communities without considering the diversity      |  |
| community                                  | II. II.    | of farmers and communities.   |  |
| heterogeneity                              | Under-     | The project makes various options available but doesn't consider the contexts very well.                    |  |
| recognized when                            | developed  |   |  |
| communicating results?                     | Good       | The project communicates which options are best suited to the biophysical contexts.                         |  |
| i coulto:                                  | Excellent  | The project communicates which options are best suited to the biophysical and social contexts, while        |  |
|  |            | attending to the various trade-offs that farmer's experience. Farmers and development organizations are     |  |
|  |            | supported to adapt options based on their contexts.   |  |